20FT X 20FT BACKLIT "DOUBLE ARCHWAY" SEG TRADE SHOW DISPLAY

ASSEMBLY INSTRUCTION



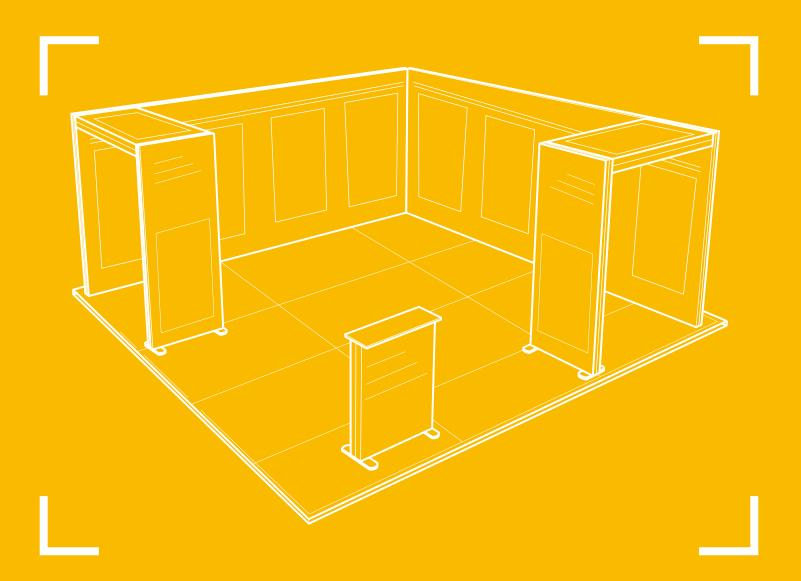
Indoor Display Solution



User Friendly



Cutting-Edge Design




Components.

- 01 Profile with LED Stripe
- 02 Side Profile with Cable
- 03 Side Profile without Cable
- 04 Inner Strut

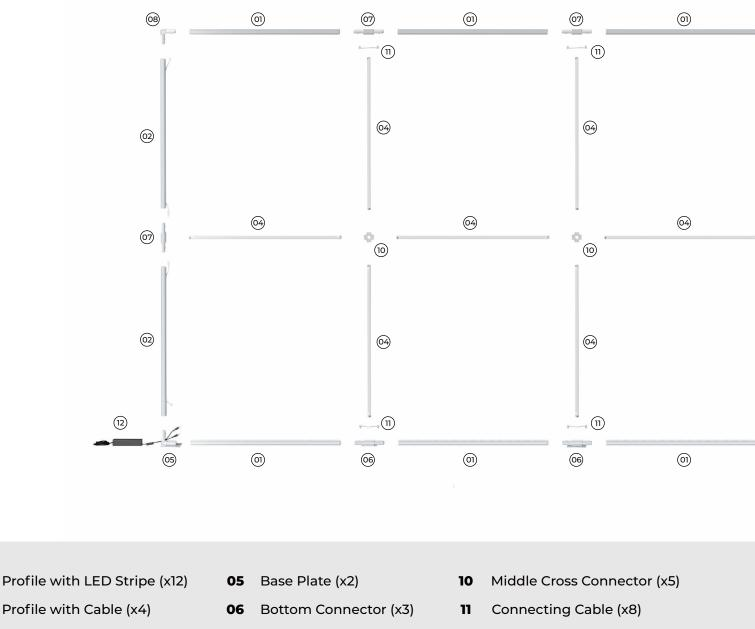


- 05 Base Plate
- 06 Bottom Connector
- 07 Side Connector
- 08 Corner Connector
- 09 Middle Feet
- 10 Middle Cross Connector
- 11 Connecting Cable
- 12 Power Supply with Device Plugin



20ft SEG Backlit Backwall Assembly Instruction

Applies to: 20ft x 8.2ft



12 Power Supply with Device Plugin (x2)

- 01
- Profile with Cable (x4) 02
- Profile without Cable (x4) 03
- Inner Strut (x16) 04

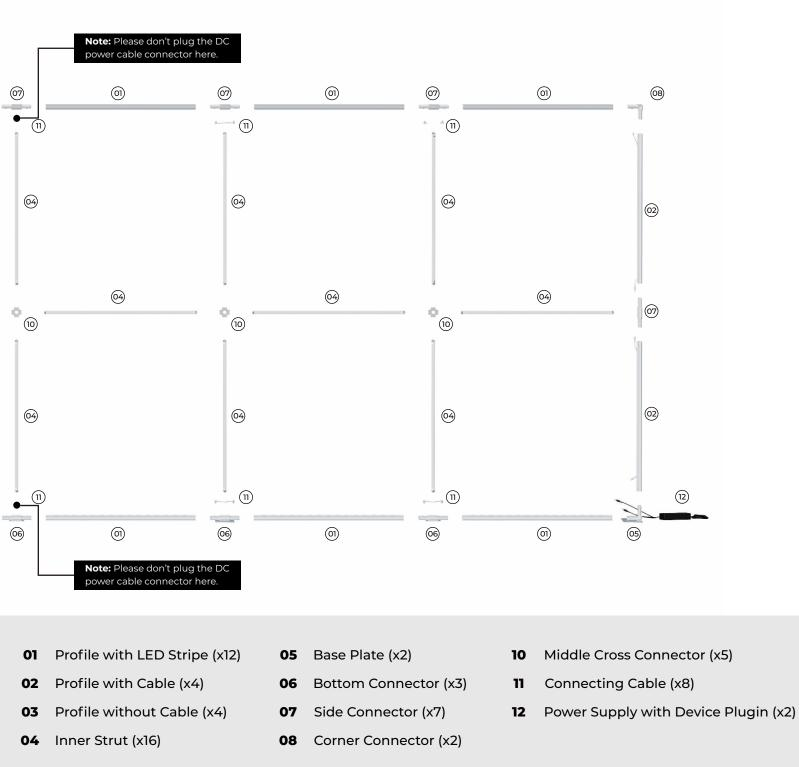
- 07 Side Connector (x7)
- 08 Corner Connector (x2)

Storage & Care:

Store in a cool dry location. Clean hardware with a damp cloth. Machine wash the graphics in cold water on a gently cycle. Air dry only. Use a steamer for wrinkles. Never dry-clean.

20ft SEG Backlit Backwall Assembly Instruction

Applies to: 20ft x 8.2ft




Storage & Care:

Store in a cool dry location. Clean hardware with a damp cloth. Machine wash the graphics in cold water on a gently cycle. Air dry only. Use a steamer for wrinkles. Never dry-clean.

2.8ft SEG Backlit Archway Assembly Instruction

Applies to: 2.8ft x 8.2ft



- **01** Profile with LED Stripe (x2)
- **02** Profile with Cable (x2)
- **03** Profile without Cable (x2)
- **04** Inner Strut (x1)

- 05 Base Plate (x2)
- 07 Side Connector (x2)
- **08** Corner Connector (x2)
- **12** Power Supply with Device Plugin (x2)

Storage & Care:

Store in a cool dry location. Clean hardware with a damp cloth. Machine wash the graphics in cold water on a gently cycle. Air dry only. Use a steamer for wrinkles. Never dry-clean.

10ft SEG Backlit Counter Assembly Instruction

Applies to: 3.3ft x 3.3ft



- **01** Profile with LED Stripe (x2)
- **02** Profile with Cable (x2)
- **03** Profile without Cable (x2)
- 05 Base Plate (x2)

- **08** Corner Connector (x2)
- **12** Power Supply with Device Plugin (x1)
- **13** Tabletop Panel with LED Stripes (x1)

Storage & Care:

Store in a cool dry location. Clean hardware with a damp cloth. Machine wash the graphics in cold water on a gently cycle. Air dry only. Use a steamer for wrinkles. Never dry-clean.